HOLT ELEMENTARY

Compared against HOLT ELEMENTARY, Fall 2023

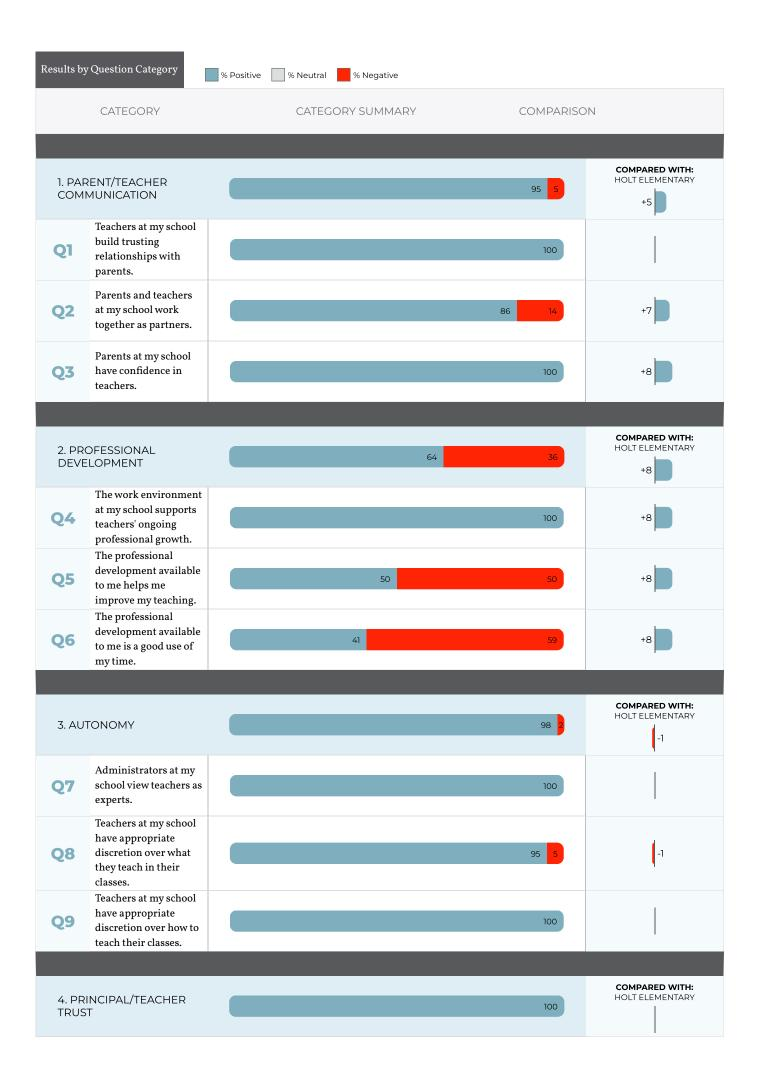
Survey Metrics TOTAL QUESTIONS 77 COMPLETIONS 22 PARTICIPATION 73%

NO FILTERS SELECTED

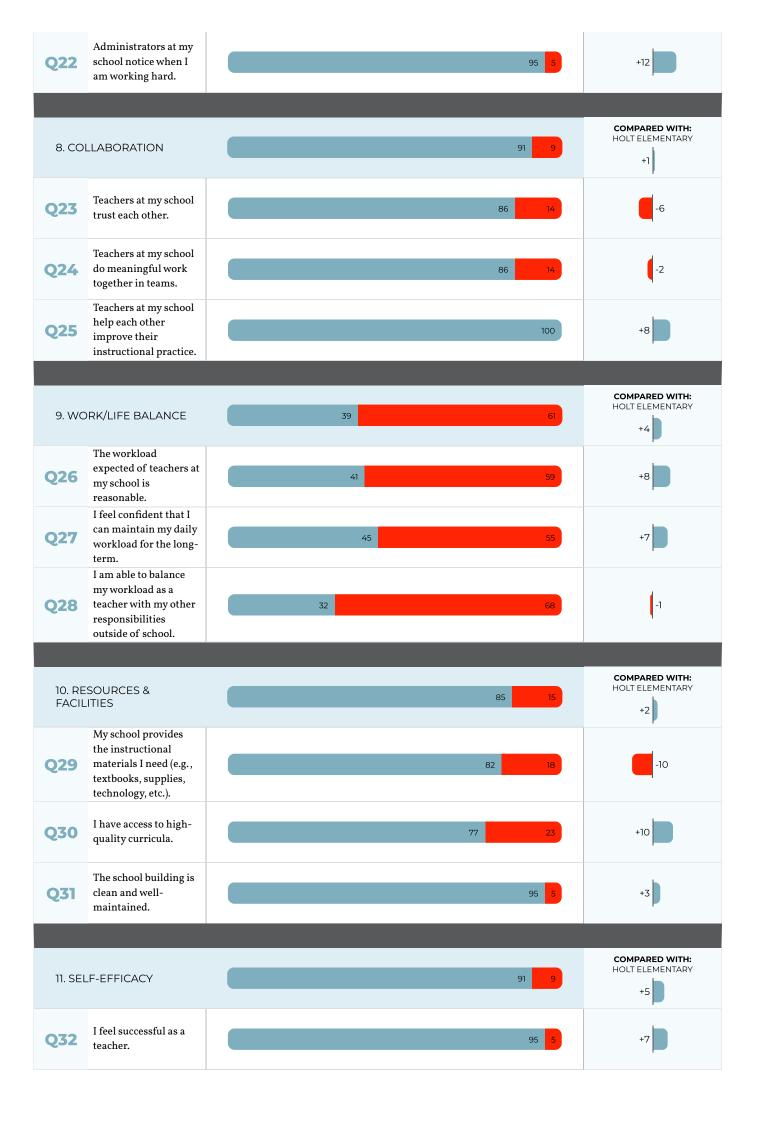


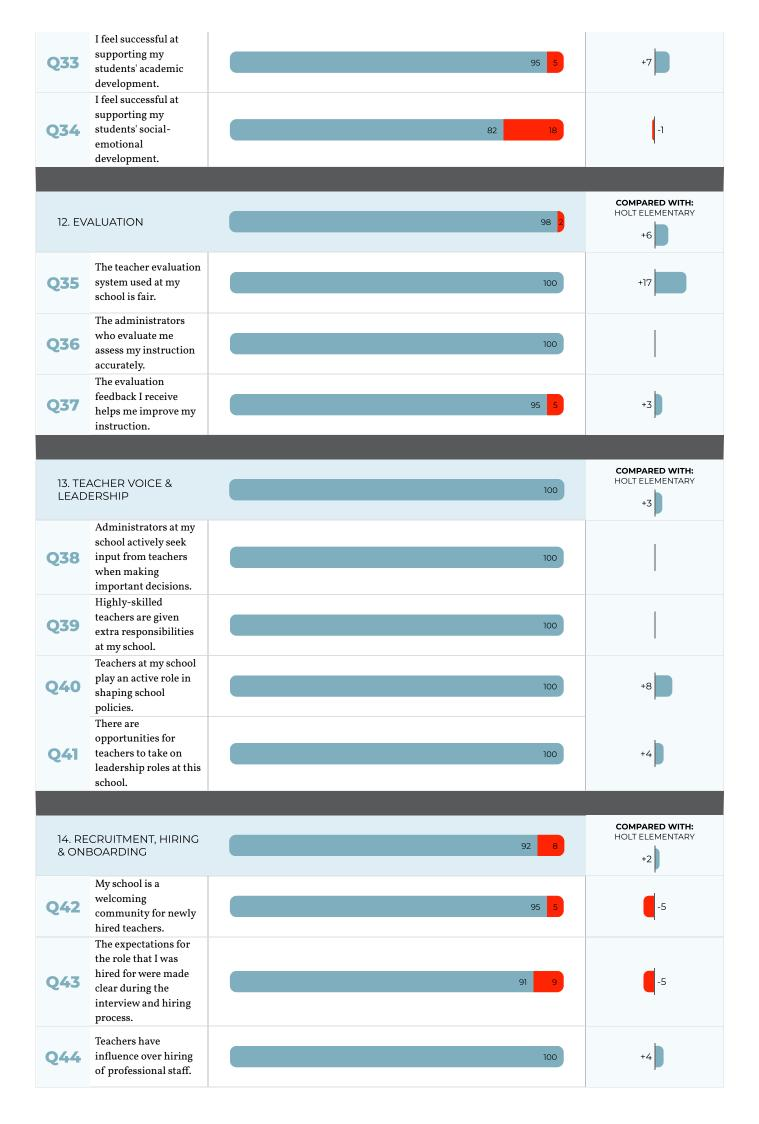


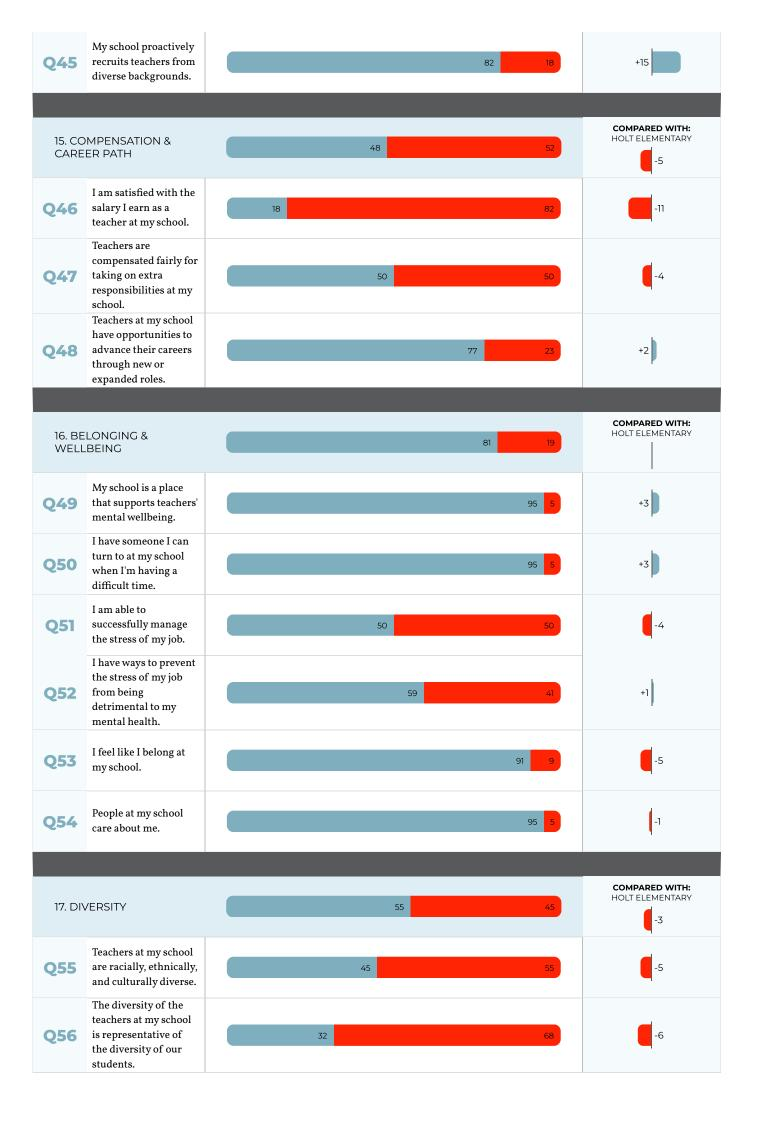


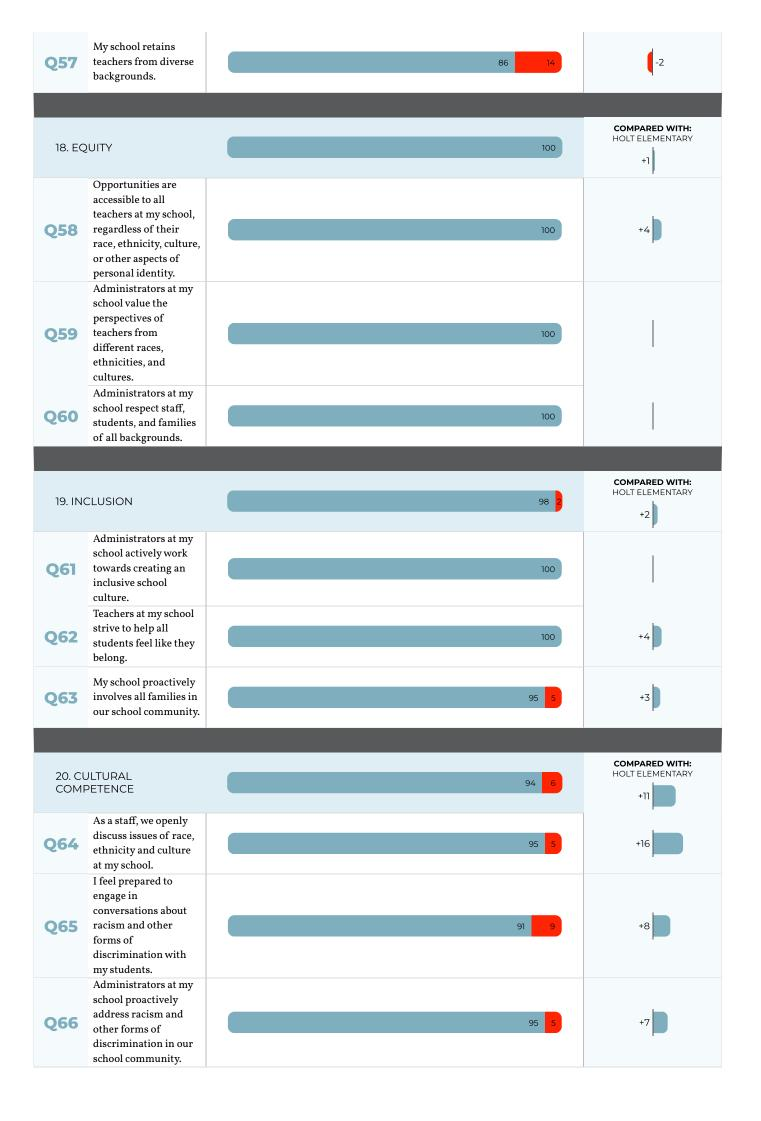


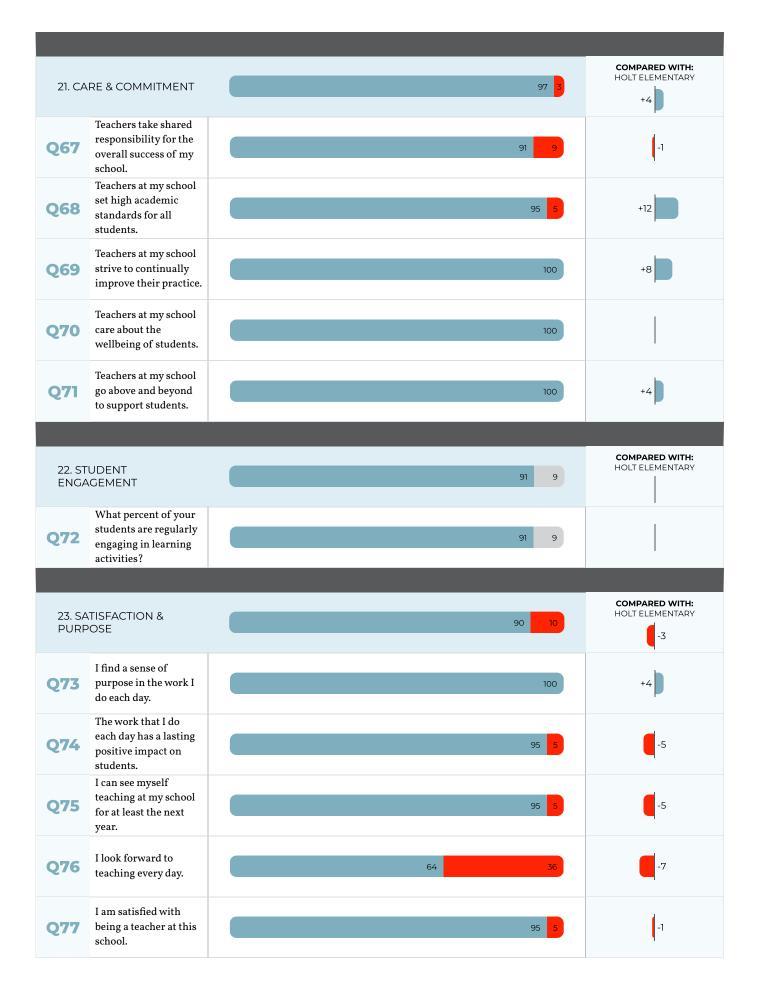
Q10	The principal at my school looks out for the wellbeing of teachers.	100	
Q11	I trust my principal.	100	
Q12	My principal backs me up when I need support.	100	
5. INSTRUCTIONAL LEADERSHIP		98 <mark>2</mark>	COMPARED WITH: HOLT ELEMENTARY +6
Q13	The principal at my school communicates a clear vision for teaching and learning.	100	+12
Q14	The principal at my school uses data to monitor students' progress.	100	+8
Q15	The principal at my school is an effective instructional leader.	95 5	-1
6. SCI ORDE	HOOL SAFETY & ER	74 1 25	COMPARED WITH: HOLT ELEMENTARY
Q16	Rules for student behavior are consistently enforced by teachers in this school, even for students who are not in their classes.	45 55	-13
Q17	I feel physically safe at my school.	91 9	+8
Q18	My school is a physically safe environment for students.	81 5 14	+12
Q19	Disciplinary practices are applied fairly to all students at my school.	77 23	-11
7. APF	PRECIATION	89 11	COMPARED WITH: HOLT ELEMENTARY +11
Q20	Administrators at my school let me know when I'm doing great work.	77 23	+2
Q21	Teachers are recognized publicly when they do outstanding work.	95 5	+20











.cochet	
clementary leadner	
Eleme	

Number	of responses to each category	/	16
C 1	Parent/Teacher Communication	95%	
C2	Professional Development	64%	
C 3	Autonomy	98%	
C4	Principal/Teacher Trust	100%	
C 5	Instructional Leadership	98%	
C6	School Safety & Order	74%	
C7	Appreciation	89%	
C8	Collaboration	91%	
C 9	Work/Life Balance	39%	
C10	Resources & Facilities	85%	
C11	Self-Efficacy	91%	
C12	Evaluation	98%	
C13	Teacher Voice & Leadership	100%	
C14	Recruitment, Hiring & Onboarding	92%	
C15	Compensation & Career Path	48%	
C16	Belonging & Wellbeing	81%	
C17	Diversity	55%	
C18	Equity	100%	
C19	Inclusion	98%	
C20	Cultural Competence	94%	
C21	Care & Commitment	97%	
C22	Student Engagement	91%	
C23	Satisfaction & Purpose	90%	